TUSCAN wood burning fireplaces outdoor







Our **Tuscan** outdoor wood burning fireplace is the perfect complement to any modern outdoor room. Features like the industry's most realistic textured refractory panels, clean, single piece brushed stainless steel faces, stainless mesh spark screens and even a solid stainless steel log grate, offer the ultimate in form *and* function.



Trim Finishes					
Black					
				-	-
Brushed Brass					
Constitution in which the					
100	201	200	1		

Choose from White Stacked or White Herringbone Refractory Panels.

Platinum

Interior (Required)

Bi-fold glass doors

ADDITIONAL OPTIONS

- 🔹 Stainless steel drain pan
- 4" stainless steel deflecting hood





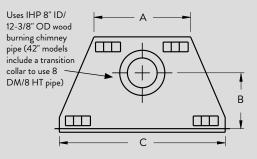
White Stacked

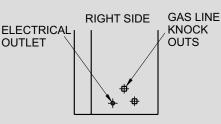
White Herringbone

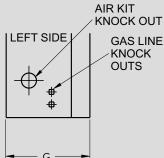
STANDARD FEATURES

- ♦ Available in 36" and 42" models
- Radiant smooth-faced models
- White refractory panels in stacked or herringbone patterns
- Heavy duty stainless steel log grate
- 🔸 Easy access damper control
- 🔸 Stainless steel screens retract into hidden screen pockets
- Adjustable outside air damper
- Stainless steel drain pan available
- Stainless steel construction for long lasting oudoor use
- Uses IHP 8 DM (1700°) double wall air cooled wood burning chimney
- + Uses IHP 8 HT (2100°) heavy gauge double wall air cooled wood burning chimney recommended for cold climates (required for Canada)
- 🔹 Cold air collar kit available
- 🔶 20 Year Limited Warranty

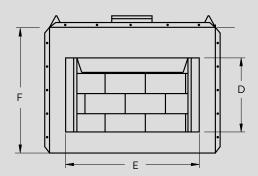
APPLIANCE SPECIFICATIONS







	TUSCAN 36	TUSCAN 42
Α	29"	36"
В	11-3/4"	11-3/4"
С	41"	48"
D	21"	24"
E	35"	42"
F	37"	41"
G	21"	22-1/2"



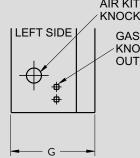
FRAMING SPECIFICATIONS

TUSCAN 36

41-3/4"

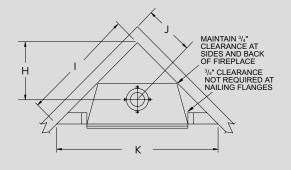
41-3/4"

21-7/8"



CORNER FRAMING SPECIFICATIONS

	TUSCAN 36	TUSCAN 42
н	24-7/16"	27-9/16"
I	52-7/8"	59-5/16"
J	17-1/4"	19-1/2"
К	73-13/16"	83-7/8"



IMPORTANT NOTES:

WIDTH

HEIGHT

DEPTH

As with any fireplace, this appliance is extremely hot during operation. Read and understand all operating instructions before using this appliance. For further information, consult your dealer.

TUSCAN 42

49-3/4"

47-1/4"

23-1/2"

Local conditions, such as elevation, wind, vent configuration and choice of fuel will affect overall appearance of the fire and heating performance. Performance can also vary with home design and insulation, climate, condition and type of fuel used, appliance location, burn rate, accessories chosen, chimney installation and how the appliance is operated.

Diagrams, illustrations and photographs are not to scale-consult installation instructions. Product designs, materials, dimensions, specifications, colors and prices are subject to change or discontinuance without notice.



© 2018 Innovative Hearth Products 785472M 09/18

Visit us online Astria.us.com



