

Napoleon

Gas Burning

Stoves





## From our family to yours

With over 30 years in the hearth industry, we are able to offer you a wide range of products, all proudly carrying the President's Limited Lifetime Warranty. The years of experience, care and quality results in the creation of hearth products that possess a timeless and enduring style, worthy of a place in your home.

As the largest, family owned hearth products and gas grill manufacturer in North America, we invite you to experience the complete family line-up of Napoleon® wood, gas, electric and oil burning fireplaces, inserts and stoves. Our products are available for viewing at a dealer nearest you or online at napoleonfireplaces.com.

## WHY NAPOLEON°?



## Making your life easier...

Napoleon® gas stoves are designed to provide you absolute comfort and control at the touch of your fingertips. It's that easy. When you install a Napoleon® gas stove, you can rest assured that you will enjoy a lifetime of instant ambiance with reliable performance year after year.

## An investment you can count on...

Your new Napoleon® gas stove adds value to your home while at the same time giving you uncompromising comfort and a reliable heating source. Nothing to lose and everything to gain.

## Create your personal design statement...

Surround yourself with a home environment that makes you feel good, relaxed and proud to reflect your decorating style. Thousands of designer options are available to create the exact statement you have been looking for.

## Highest efficiencies, maximum comfort...

Years of research, design and testing have enhanced optimum performance allowing Napoleon® products to achieve some of the highest heater rating efficiencies on the market. Napoleon® continuously surpasses industry standards not only in appearance but in efficiency and performance.

## Beautiful fires, best flame in the industry...

With advanced burner technology and innovative design, Napoleon's flame and exclusive PHAZER" log sets are so realistic it's hard to tell the difference from a real wood burning fire.

## Authorized dealer support network...

With over 3,000 reputable authorized dealers across North America and Europe, Napoleon® provides professional and consistent training and technical support to ensure your stove is installed by a certified, reputable installation technician.

## Outstanding Reliable Warranty...

Each and every Napoleon® gas stove is designed and manufactured to strict quality testing standards and backed by the President's Limited Lifetime Warranty, guaranteed to give you the solid performance you deserve. (Registered under the world recognized ISO 9001-2008)







### The Castlemore GDS26 - Cast Iron Gas Stove

The Castlemore™ GDS26 cast iron gas stove adds more than just a reliable heating source to a home. With it's sleek curves and tall, slender stature, it becomes the ultimate focal point for any room. The classic European design will never go out of style and the heating power will provide a lifetime of enjoyable comfort.















**Finishes** The Castlemore™ is available in 5 inspiring designer colours



Wrought Iron



Metallic Black Finish





Porcelain Winter Frost



Porcelain Summer Moss

Porcelain Majolica Brown

top vent to rear vent making installation possibilities endless... even in a hearth

Optional fluted

glass adds a touch of distinction to the artistically design

registered ® door

Model BTU'S	Height	Front Width	Depth	Glass	Size	
	(Input)	Actual	Actual	Actual	Height	Width
GDS26	25,000	35 1/2"	23 5/8"	18 1/8"	24"	16 5/8"

Model Glass			Efficiencies			Electronic
	Туре	EnerGuide AFUE Steady State		Certified	Ignition	
GDS26	Ceramic	61.3%	=	82%	Yes	Yes

Minimum Clearances To Combustibles						
Model	Corner Rear Sides					
GDS26	2"	5"	2"			










Built-in Night Light™

**Decorative Panels** 



MIRRO-FLAME"



**Decorative Brick Stone Panels** 

#### **Optional Inset and Side Panels**



Giallo Golden Brown Finish



Ubatuba Green Finish



Lorena Slate Finish


**Optional Remote Controls** 





Exclusive PHAZERAMIC **Burner System** 

This product has a design registration. @Wolf Steel Ltd.





Easy access hidden control panel



Solid cast iron, European design





45° venting for versatile horizontal or vertical installations

#### **Decorative Finishes**





Wrought Iron

Majolica Brown

Painted Black shown on right

#### **Decorative Panels**



MIRRO-FLAME" Porcelain Reflective Radiant Rear Panel

#### **Optional Finish Insets**










Lorena Slate Finish

Ubatuba Green Finish

Giallo Golden Brown Finish

**Optional Remote Controls** 





# Arlington GDS20 Compact in Size - Huge in Style

The Arlington™ cast iron gas stove, with its slender, space saving design and 45° venting, is perfect for smaller room applications. Even though small in size, it holds a large PHAZERAMIC™ burner system and brightly glowing ember bed, viewed through the European styled ceramic glass viewing area. Mirro-Flame™ Porcelain Reflective Radiant Rear Panel comes standard with the Arlington™.



	Model Glass Type			Efficiencies				
			EnerGuide	AFUE	Steady State	Certified		
	GDS20	Ceramic	60%	54.5%	78%	Yes		











Exclusive PHAZERAMIC™ Burner System

Creating an incredible glowing ember bed with infrared heat









This remarkable cast iron stove comes in 5 designer colours that will look great in any home or cottage. The built-in secondary heat exchanger provides excellent heating efficiency and heat retention. Other features include a cost saving electronic ignition with battery back-up, 50% flame/heat adjustment, ceramic glass, standard on/off switch and an exclusive Night Light™ which creates a warm glow even when the stove is not operating.

Model	BTU'S	Height	Front Width	Depth	Glass	Size
	(Input)	Actual	Actual	Actual	Height	Width
GDS25	24,500	25 3/8"	23 1/2"	17 1/2"	18"	15"

Model Glass			Efficiencies	Mobile Home	Electronic	
	Туре	EnerGuide	AFUE	Steady State	Certified	Ignition
GDS25	Ceramic	64.1%	73.8%	80%	Yes	Yes

Minimum Clearances To Combustibles						
Model	Corner Rear Sides					
GDS25	2"	2"	4"			













Exclusive PHAZERAMIC™ Burner System

Creating an incredible glowing ember bed with infrared heat





#### **Designer Options**

**Decorative Finishes** 







Majolica Brown shown on left





#### **Decorative Panels**







MIRRO-FLAME Porcelain Reflective

#### **Optional Finish Insets**







Lorena Slate

Ubatuba Green Finish

Giallo Golden Brown Finish

**Optional Remote Controls** 



















## GDS60-1 Cast Iron Gas Stove

Napoleon's GDS60 has always been successful and in popular demand for it's solid performance and impressive heating efficiencies. Now with it's new elegant fine detailing and sleek, more sophisticated outer casting design, the GDS60-1 offers much more that it's original superior capabilities.





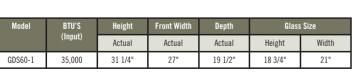






#### Napoleon® Exclusive Features

- Larger viewing area with it's new updated design
- ACS (Anti-Condensation Switch) controls pilot usage for cold climate installations
- PHAZER® log sets and glowing ember bed produces the most realistic wood burning appearance
  - Fuel saving electronic ignition with battery back-up and on/off switch
  - Built-in adjustable flame/heat control for maximum comfort and efficiency
  - One standard front design and a sleek, sophisticated outer casting design
  - Converts easily from top vent to rear vent
  - Certified for bedrooms, bathrooms, bed sitting rooms and mobile homes
  - President's Limited Lifetime Warranty
  - Convenient hand-held remote control (on/off or thermostatic)
  - Decorative cast iron trivets for rear vent installations (available in painted black or chrome plated)
  - Patented B-Vent adaptor kit



Model			Efficiencies			Electronic	ACS
	Туре	EnerGuide	AFUE	Steady State	Certified	Ignition	Switch**
GDS60-1	Ceramic	63.1%	72%	78%	*Yes	Yes	Yes

Minimum Clearances To Combustibles						
Model	Corner Rear Sides					
GDS60-1	2"	6"	6"			



See page 13 for details

# Features and

**Designer Options** 

#### **Decorative Finishes**



Majolica Brown



**Cast Iron Trivets** (for rear vent installation)





Chrome Plated

Painted Black

#### **Decorative Panels**



Sandstone Decorative Brick Panels

**Andirons** Painted Black or 24 Karat Gold Plated



**Optional Remote Controls** 





This sophisticated gas stove offers many benefits - a built-in blower, extra large heat exchanger, easily accessible controls and solid body construction and a triple state-of-the-art burner system allowing superior heating efficiency. This, combined with clean-burning, environmentally friendly technology, makes the GDS50 the perfect choice to add long-lasting value to your home!

Shown with traditional painted black door, trivet and accent bar



Model BTU'S		Height	Front Width	Depth	Glass	Size
	(Input)	Actual	Actual	Actual	Height	Width
GDS50	44,000	30 3/4"	28 1/4"	21 5/8"	13 7/8"	25 3/4"

Model Glass			Efficiencies				
	Туре		AFUE	Steady State	Certified		
GDS50	Ceramic	70%	77%	84%	*Yes		

Minimum Clearances To Combustibles						
Model	Corner Rear Sides					
GDS50	1"	2"	7"			



See page 13 for details














Options


#### **Accent Bar and Doors**



24 Karat Gold Plated



Satin Chrome



Painted Black

#### Trivets



Satin Chrome Trivet



24 Karat Gold Plated Trivet

Painted Black Trivet Comes
Standard With Unit



**Optional Remote Controls** 





#### **Accent Bar and Doors**



24 Karat Gold Plated



Satin Chrome



Painted Black

#### **Trivets**



Satin Chrome Trivet



24 Karat Gold Plated Trivet

Painted Black Trivet Comes Standard With Unit

Andirons
Painted Black or
24 Karat Gold Plated



**Optional Remote Controls** 





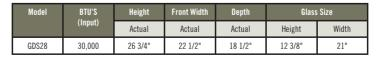
#### GDS28 Dynamic Compact Design

Good things do come in small packages! If you have limited space but still desire the beauty and convenience of a gas stove... the GDS28 is the answer! Offering a variable heat range up to as much as 30,000 BTU's, this stove may be compact in stature, but not in power!

Shown with satin chrome door, trivet and accent bar  $% \left( 1\right) =\left( 1\right) \left( 1\right) \left$ 



Patented B-Vent Adapter Kits



Model			Efficiencies			Mobile Home
		Туре	EnerGuide	AFUE	Steady State	Certified
GDS28	Ce	eramic	57.4%	76%	85%	Yes

Minimum Clearances To Combustibles							
Model	Corner	Rear	Sides				
GDS28	1"	2"	7"				







Already have a chimney? No problem.





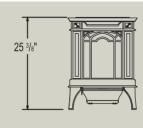


## **Gas Stove Dimensions**

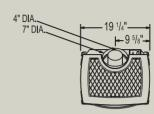
#### Model

GDS20 Arlington™









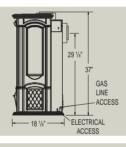
GDS25 Bayfield™

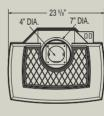


GDS26 Castlemore™



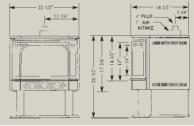






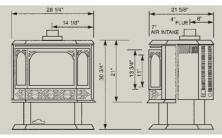
GDS28





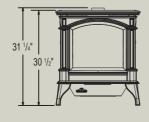
GDS50

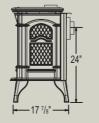


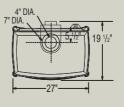


GDS60-1











## Outstanding Features of Napoleon's Advanced Technology



Advanced Burner Technology
Napoleon's sophisticated burner system offers superior flame technology.
Strategically placed burner ports create the most realistic flames in the industry.




Finely Tuned Precision Valves
Surrounded with a protective cast aluminum jacket, the precision valves allow for ultimate reliability and 100%
SAFE GUARD" gas control system.



Exclusive Night Light"
The exclusive ceramic glass Night Light" illuminates the decorative firebox even when the fireplace is turned off.



Outstanding Craftsmanship
Napoleon's distinctive porcelain enamel is glass finish baked onto cast iron at 1800° F to give you a deep, lustrous, scratch resistant and easy to clean surface. Majolica is a unique double porcelainizing process offering a rich, luxurious, long lasting finish.



High Heat Ceramic Glass
Unlike tempered glass, ceramic glass is made to withstand
extreme high temperatures, allowing maximum radiant heat
performance and safety.




WHISPER QUIET Heat Circulating Blower System
The extreme heat resistant "H" class bearings featured in Napoleon's superior heat circulating blower, creates a lasting "whole home" comfort with adjustable high & low speeds.



Convenient Remote Controls

Napoleon's remotes with digital read out and thermostatic control give you the comfort level you need at the touch of a button.



Patented B-Vent Adapter Kits
Already have a chimney? No problem! The direct vent stove
easily converts into a convenient B-Vent using Napoleon's
exclusive B-Vent Adapter kit, including a standard built-in
safety spill switch with automatic reset.

## www.napoleonfireplaces.com

## **Experience Napoleon's Impressive Product Selection Online**



Please visit our website for more information on our complete line of wood, gas, oil and electric fireplaces, stoves and inserts as well as the Napoleon® Waterfall collection. Click "Where to Buy" to find the dealer nearest you.

We also have a complete line of outdoor living products including outdoor gas fireplaces, patio heaters, an outdoor gas firepit and gourmet gas grills.



#### Bayfield" GDSu5 Gas Stove





#### Other Napoleon® Products



Fireplace Inserts Outdoor Living Products



Wood Burning Fireplaces



Modern Direct Vent Fireplaces



Waterfall Collection



Fireplaces



Electric Fireplaces



Firenlaces



Gourmet Gas Grills

Consult your owner's manual for complete installation instructions, accurate framing dimensions and proper clearances to combustible material. Check all local and national building codes and gas regulations. All specifications are subject to change without prior notice due to on-going product improvements. Products may not be exactly as shown. Napoleon® is a registered trademark of Wolf Steel Ltd. Patent U.S. 5.307.801, 75054- Can. 2.073.411, 2.082.915, 74589 ® Wolf Steel Ltd.



**QUALITY FIREPLACES** 


Award Winning Products





- 103 Miller Drive, Crittenden, Kentucky, USA 41030
- 24 Napoleon Road, Barrie, Ontario, Canada L4M 4Y8
- 7200 Trans Canada Highway, Montreal, Quebec, Canada H4T 1A3

Tel: 705-721-1212 Fax: 705-722-6031 napoleonfireplaces.com fireplacedesignstudio.com











**Authorized Dealer**